

#### TEXAS TECH UNIVERSITY SYSTEM



## Summary Operating Budgets

Fiscal Year 2017

Jim Brunjes Vice Chancellor and Chief Financial Officer

August 11, 2016

### **TTUS Merit Increase History**




Fiscal Year,	TTUSA	TT	U	ASU		TTU	HSC	TTUHSC EP	
Beginning	Staff	Faculty	Staff	Faculty	Staff	Faculty	Staff	Faculty	Staff
September 2011	0%	0%	0%	0%	0%	0%	0%	-	-
September 2012	4%	4%	4%	2%	2%	4%	4%	-	-
September 2013	2%	2%	2%	1%	1%	2%	2%	-	-
September 2014	2%	2%	2%	1%	1%	2%	2%	-	-
September 2015	2%	2%	2%	3%	3%	2%	2%	2%	2%
September 2016	2%	2%	2%	2%	2%	2%	2%	2%	2%



## Texas Tech University

FY 2017 Proposed Budget









- FY 2017 Operating Budget increased by \$27.1 million, or 3.02%, over FY 2016.
- Education and general funds increased by approximately \$18 million.
  - \$16 million relates to the Higher Education Assistance Fund 50% increase in funding pool. These funds will be utilized for Library, Information Technology, and infrastructure needs.
  - \$6 million relates to funding for TRB debt service.
  - Offset by reduction in National Research University Fund balance utilization.

#### Texas Tech University



- Designated funds increased by \$19.7 million, but was offset by a \$22 million reduction in Texas Research Incentive Program funding resulting in an overall reduction (\$2.3 million).
  - \$6.2 million from B-On-Time fund reimbursement.
  - \$4.5 million increase in Need Based Financial Aid.
  - \$3.3 million in new supplemental tuition and program fees.
  - \$4.0 million increase from growth in distance education, camps & workshops, and application fee.
  - Balance from fund balance utilization.
- Auxiliary funds increased by \$6.4 million.
  - Intercollegiate athletics Big 12 Conference distribution increased.
  - Residence Halls increased to fund Weymouth window replacement project.
  - Hospitality Services increased to fund Student Union food court renovation project.

### Texas Tech University



#### TEXAS TECH UNIVERSITY SUMMARY OPERATING BUDGET FISCAL YEAR 2017

	FY 2016 Estimated Expenditures		FY 2017 Estimated Expenditures		Annual Change (\$)		Annual Change (%)
Education and General	\$	258,962,838	\$	276,942,701	\$	17,979,863	6.94%
Designated	\$	347,054,517	\$	344,774,062	\$	(2,280,455)	-0.66%
Auxiliary	\$	178,321,014	\$	184,746,989	\$	6,425,975	3.60%
Current Restricted	\$	115,000,000	\$	120,000,000	\$	5,000,000	4.35%
Total	\$	899,338,369	\$	926,463,752	\$	27,125,383	3.02%



# Angelo State University

FY 2017 Proposed Budget









- FY 2017 Operating Budget Increased by \$7.2 Million, or 6.82% over FY 2016
- 2 % Merit Salary Increase for Faculty and Staff
- Revenue Estimates aligned with current enrollment

#### Angelo State University



- E&G Funds Increased by \$4.15 Million
  - TRB Funding for Archer College of Health & Human Services
  - Increased HEAF funding
- Designated Funds Increased by \$ 1.85 Million
  - Refund of B-On-Time Funding
- Auxiliary Funds Increased by \$1.43 Million
  - Due to increase in freshman enrollment, residence halls expected to be at maximum capacity

### Angelo State University




#### ANGELO STATE UNIVERSITY SUMMARY OPERATING BUDGET FISCAL YEAR 2017

	FY 2016 Estimated Expenditures		FY 2017 Estimated Expenditures		Annual Change (\$)		Annual Change (%)
Education and General	\$	43,128,147	\$	47,277,698	\$	4,149,551	9.62%
Designated	\$	34,297,428	\$	36,145,753	\$	1,848,325	5.39%
Auxiliary	\$	27,438,738	\$	28,872,214	\$	1,433,476	5.22%
Current Restricted	\$	1,427,516	\$	1,241,418	\$	(186,098)	-13.04%
Total	\$	106,291,829	\$	113,537,083	\$	7,245,254	6.82%



# Texas Tech University Health Sciences Center

FY 2017 Proposed Budget





### Texas Tech University Health Sciences Center



- FY 2017 Operating Budget Increased by \$40 Million, or 6.3% over FY 2016
- 2% Merit Salary Increase Policy for Faculty and Staff
- Education and General Funds Increased by \$14.5 Million
  - Higher Education Assistance Fund (HEAF)
  - Tuition Revenue Bond (TRB)

### Texas Tech University Health Sciences Center



- Designated Funds Increased by \$14 Million
  - Faculty Practice Activities
  - Student Tuition and Fee Increases and Additional Student Enrollment
- Restricted Funds Increased by \$11.5 Million
  - Changes in Federal and State Grants
  - State Contracts
    - Texas Department of Criminal Justice contract
  - Hospital Contracts
  - Private Gifts and Grants

#### Texas Tech University Health Sciences Center



#### TEXAS TECH UNIVERSITY HEALTH SCIENCES CENTER SUMMARY OPERATING BUDGET FISCAL YEAR 2017

	FY 2016 Estimated Expenditures		FY 2017 Estimated Expenditures		Annual Change (\$)		Annual Change (%)
Education and General	\$	151,959,280	\$	166,459,623	\$	14,500,343	9.54%
Designated	\$	279,421,745	\$	293,407,378	\$	13,985,633	5.01%
Auxiliary	\$	549,076	\$	662,840	\$	113,764	20.72%
Current Restricted	\$	204,000,000	\$	215,500,000	\$	11,500,000	5.64%
Total	l \$	635,930,101	\$	676,029,841	\$	40,099,740	6.31%



# Texas Tech University Health Sciences Center El Paso

FY 2017 Proposed Budget





### Texas Tech University Health Sciences Center El Paso



- FY 2017 Operating Budget Increased by \$31.3 Million, or 13% over FY 2016
- 2% Merit Salary Increase Policy for Faculty and Staff
- Education and General Funds Increased by \$8.2 Million
  - Additional TRB Debt Service Allocation from HB 100, 84th Legislature
  - Higher Education Assistance Funds Allocation
  - Student Tuition and Fee Increases Due to Additional Student Enrollment

### Texas Tech University Health Sciences Center El Paso



- Designated Funds Increased by \$18.1 Million
  - Westside Practice Academic Affiliation Agreement
  - Hospital Services for Westside Practice
  - UMC Outpatient Clinics Contract
  - Faculty Practice Activities
  - Student Tuition and Fee Increases and Additional Student Enrollment
- Restricted Funds Increased by \$5 Million
  - CPRIT, THECB and Other State Grants and Contracts
  - Hospital Residency Contracts and Other Local Contracts
  - Private Gifts, Grants and Contracts

### Texas Tech University Health Sciences Center El Paso



#### TEXAS TECH UNIVERSITY HEALTH SCIENCES CENTER AT EL PASO SUMMARY OPERATING BUDGET FISCAL YEAR 2017

	FY 2016 Estimated Expenditures		FY 2017 Estimated Expenditures		Ar	nnual Change (\$)	Annual Change (%)
Education and General	\$	69,906,696	\$	78,145,901	\$	8,239,205	11.79%
Designated	\$	142,834,837	\$	160,895,141	* \$	18,060,304	12.64%
Auxiliary	\$	234,657	\$	238,656	\$	3,999	1.70%
Current Restricted	\$	28,161,000	\$	33,200,000	\$	5,039,000	17.89%
Tota	I\$	241,137,190	\$	272,479,698	\$	31,342,508	13.00%



## Texas Tech University System Administration FY 2017 Proposed Budget





### Texas Tech University System Administration



- FY 2017 Operating Budget increased by \$2.6 million, or 11.63% over FY 2016
- Legislative appropriations remained at FY 2016 level for TTUSA
- Change in component funding to support:
  - 2% merit based salary increase from FY 2016
  - Staffing infrastructure increase for Institutional Advancement
  - 3 new positions: Audit Services, Risk Management, and General Counsel
- Self-funded increases to support:
  - New positions in FP&C, Investments, and Treasury
- Investment management fee continues at 70bps

#### Texas Tech University System Administration



#### TEXAS TECH UNIVERSITY SYSTEM ADMINISTRATION SUMMARY OPERATING BUDGET FIS CAL YEAR 2017

	FY 2016 Estimated Expenditures		FY 2017 Estimated Expenditures		Annual Change (\$)		Annual Change (%)
Education and General	\$	5,396,142	\$	5,510,246	\$	114,104	2.11%
Designated	\$	17,332,301	\$	19,860,693	\$	2,528,392	14.59%
Total	\$	22,728,443	\$	25,370,939	\$	2,642,496	11.63%

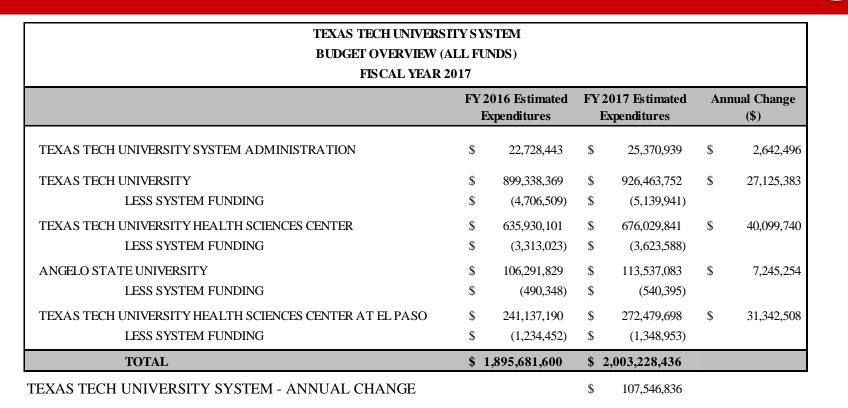


C/

## Texas Tech University System

FY 2017 Proposed Budget

#### Texas Tech University System



TEXAS TECH UNIVERSITY SYSTEM - PERCENT CHANGE

5.67%

